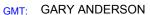


MONTHLY MEMBERSHIP PROGRESS REPORT

District 11 E2

Results as of: 2/17/2014 11:17:44AM

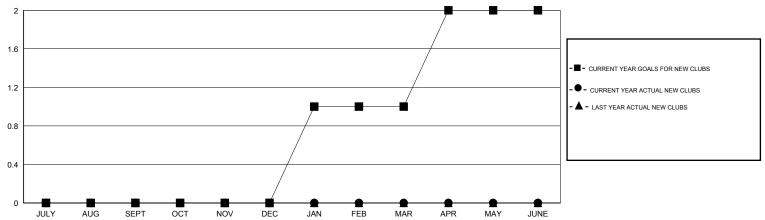


LOCATION MICHIGAN

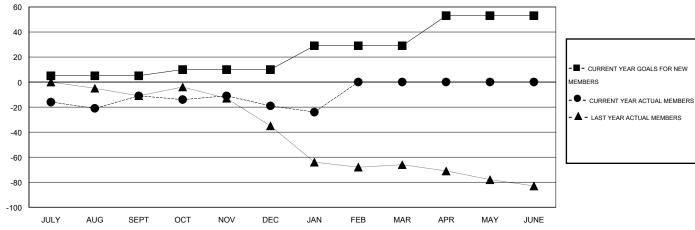
GMT CA 1

		Clubs			Members					
	RESU	LTS FOR 2013-2014			RESULTS FOR 2013-2014					
QUARTER	NEW CLUB GOAL	ACTUAL NEW CLUBS	ACTUAL DROPPED CLUBS	ACTUAL NET GAIN/ LOSS	QUARTER	NEW MEMBER GOAL	ACTUAL NEW MEMBERS	ACTUAL DROPPED MEMBERS	ACTUAL NET GAIN/ LOSS	
JULY/AUG/SEPT	0	0	0	0	JULY/AUG/SEPT	5	26	37	-11	
OCT/NOV/DEC	0	0	0	0	OCT/NOV/DEC	5	24	32	-8	
JAN/FEB/MAR	1	0	0	0	JAN/FEB/MAR	19	12	17	-5	
APR/MAY/JUNE	1	0	0	0	APR/MAY/JUNE	24	0	0	0	

GOALS AND ACTUAL NEW CLUBS CUMULATIVE



GOALS AND ACTUAL MEMBERS CUMULATIVE



DROPPED CLUBS: 0		19 CLUBS OF 37 ADDED 1 OR MORE NEW MEMBERS	GENDER DISTRIBUTION MALE 880 (76.66%)		
DROPPED MEMBERS			FEMALE	268 (23.34%)	
DECEASED	11	CLICK HERE FOR HEALTH	FAMILY UNIT MEMBERS		163
CLUB CANCELLED	0	ASSESSMENT DATA		81	
OTHER	75		HEAD OF HOUSEHOLD		
TOTAL	86		NON-HEAD OF HOUSEHO	82	